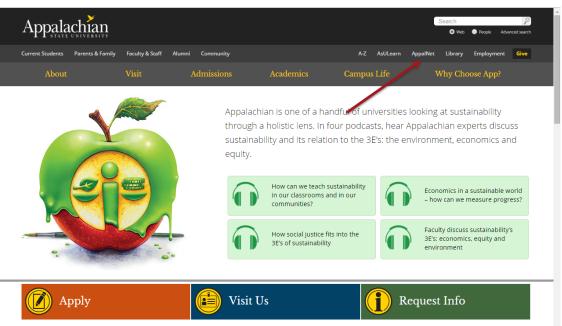
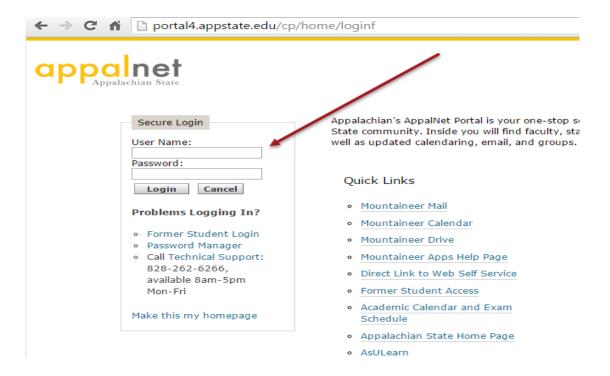
Checking Outstanding Financial Aid Requirements through AppalNet

Appalachian's AppalNet Portal is the one-stop source for information and resources from the Appalachian State community. Students have direct access to all aspects of their accounts. Grades, registration information, targeted announcements, **financial aid** and account information, are all available to the student through the single portal. These resources allow students to personalize and manage their access to services across a broad spectrum including class registration, grades, degree audit management, billing and payments, parking, campus housing and other student activities.

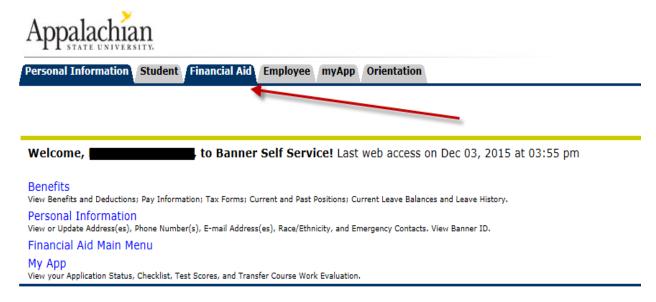
1. Begin by going to www.appstate.edu where you will find the link to your AppalNet sign on.



2. Sign on to Appalnet via www.appalnet.appstate.edu

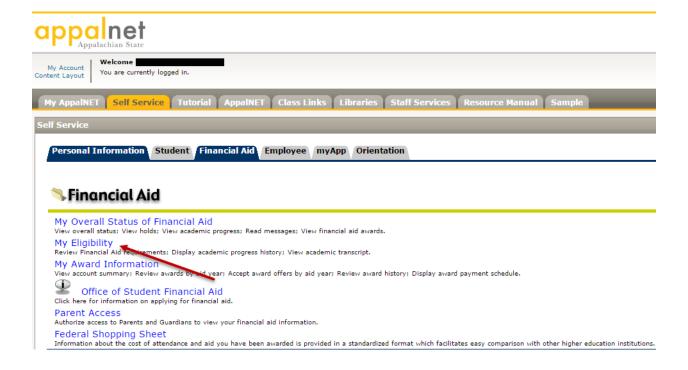


3. Click on the Financial Aid tab

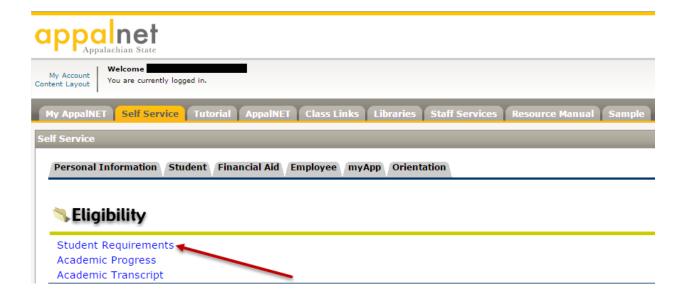


RELEASE: 8.7

4. Click on the "My Eligibility" link



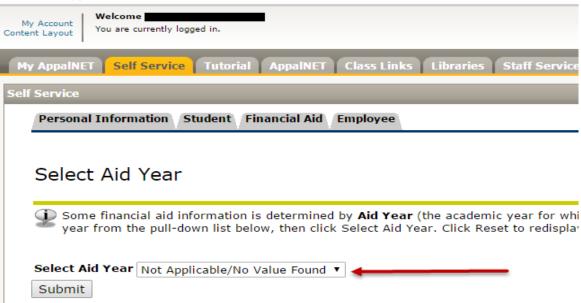
5. Click on the "Student Requirements" link



6. Select the applicable Aid Year

For Example: 2016-2017 aid year includes Fall 2016, Spring 2017, and Summer 2017





7. Here, you will find a list any required documents that are needed to complete financial aid verification. You will also have access to a list of requirements that you have submitted.